

Agenda

- Why Websites V2
- Key Definitions
- FAQ
- Build a Website!
- Coming Soon



Why Websites V2





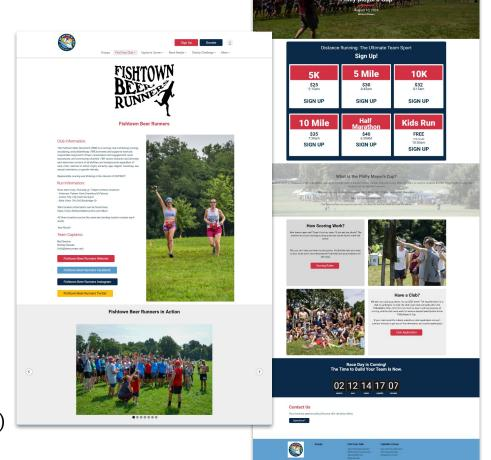
Business Strategy Of Websites V2

- RunSignup invests in technology: Email V2, Next-Generation Memberships, Next-Generation Invoicing
- Websites V2 & Email V2 are two of the most used products.
 - 175,000+ events with websites on RunSignup
 - Will send 800+ Million emails in 2024 (553M in 2023)
- Help events save money.
- Help events save time.
- Help events make more money.

Mailchimp AND Wordpress in one platform - but FREE and purpose-built for events!

How Websites V2 **Are Better for YOU**

- Shared components with ticketing and memberships means more frequent upgrades
- Dynamic components on all pages instead of limiting functionality to Cover Pages
- More automation to make sure your key information is on your landing page
- Easier page and menu management with Website Builder
- Design capabilities are greatly enhanced with more flexible style options (and more to come)



• • • Why Websites V2

Timeline of Websites V2

July 2021 - Website V2 released for TicketSignup

May 2022 - Organization Websites released April 2023 - New homepage & page banner options





Jan 2024 -Strava map component



May 2024 -Website V2 released for races

Cover Page Enuile (2)

A Info O B

If About Us O B

If Ticket Lookup O B

Add New Page
Add New External Link
Add New Dropdown



Oct 2022 - Event List for Websites V2

Prices Go Up
00 24 06 47 10



Nov 2023 - Background and Layout options



March 2024 - Image Gallery for Website V2



Onward!

Nov 2021 - Pages and

https://runsignup.com/phillymayorscup

https://runsignup.com/Race/CA/CulverCity/Screenland5K

https://runsignup.com/Race/PA/PeddlersVillageLahaskaBucksCounty/BoogiewithSc

<u>oogie</u>





Definitions





Photo: Ashenfelter 8K

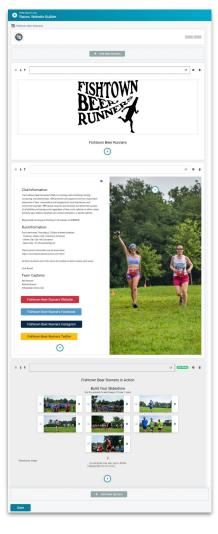
Key Definitions

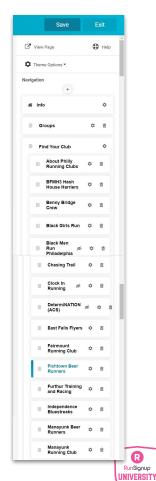
Website **Builder**

Website Builder is the tool you use to create your website. It is primarily a **point & click builder**, with some **drag & drop** capabilities.

There are 2 areas of Website Builder:

- Sidebar (menu creation/setup & theme options)
- Content Area (where you build the current page)





• • • Key Definitions

Sections **And Components**

Sections are the containers on your website page. They can include one or two columns, and one or many components.

Components are the content blocks that fill up sections. Components can be static (like text or images) or dynamic (like countdown clocks or donation thermometers.

Sections and components will each have their own settings.

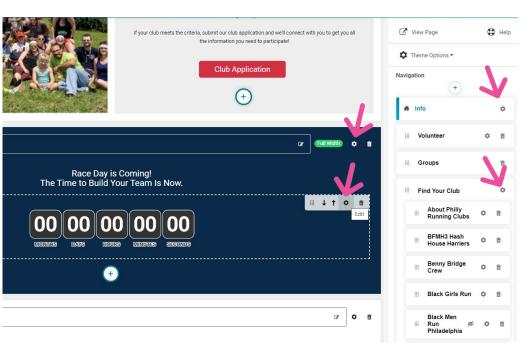


Key Definitions

Settings

Settings are available anywhere you see a gear, including:

- On a page
- On section
- On a component
- On a dropdown menu item



Websites V2 **FAQ**





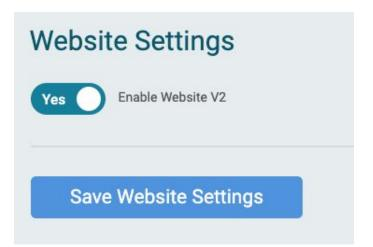
• • • FAO

When Should I **Turn on Websites V2?**

Anytime (sort of). You can always toggle between your legacy website and Websites V2, so there's no danger in starting on V2. If you have lots of races, we recommend working on them on a rolling basis.

Reasons *not* to turn on V2 yet:

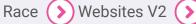
- There are a few missing features some races will want to wait for
- Avoid toggling back and forth during periods of high traffic (I.E., registration opening, price increase, race weekend).













• • • FAQ

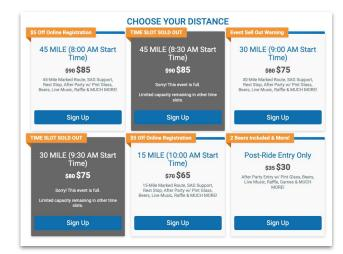
What Key Features **Aren't Ready Yet?**

Fundraising Leaderboard



Hide Signup Button

Event Tiles



Banner Slideshows



Coming Soon!





• • • What's Coming

What Else **Is Coming?**

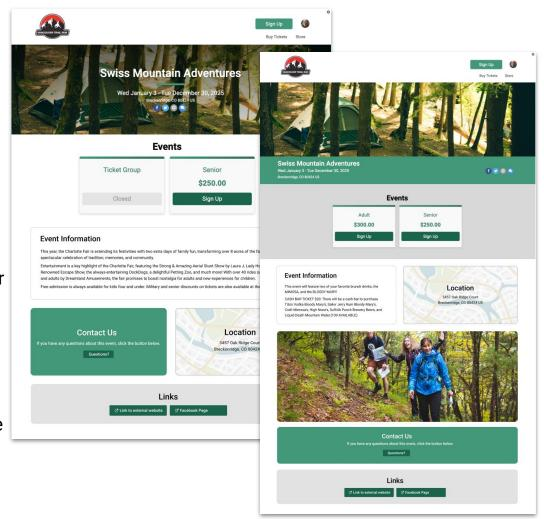
Additional Components

- Event tiles
- Header Slideshows
- Fundraiser Leaderboard
- Multi-Event Donation Goal Thermometer
- Easy to add layout options
- FAQ
- New options for Event Lists

Website Templates

Pre-built templates to start your website

Partner Websites



• • • What's Coming

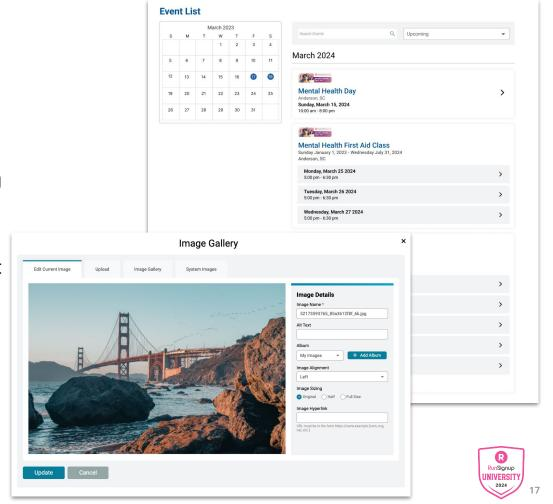
What Else **Is Coming?**

Event List Updates

- New display options (calendar, rotating tiles)
- Improved event selection
- Add events based on payment account

Image Gallery

- Extend to slideshows & cards, logos, banners
- Improve UX for editing image
- More system images







• • • Build a Website

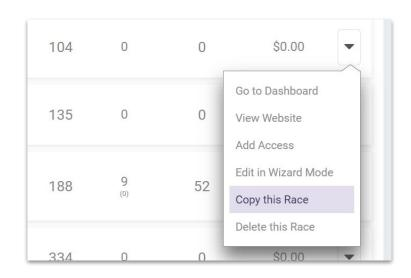
What You Need

Required: Website to Build

- Recommended: an upcoming race that you want to get a better website

Recommended:

- Google Gemini or the Al tool of your choice
- Canva or the graphics tool of your choice
 - https://shorturl.at/948V1 for Canva Templates





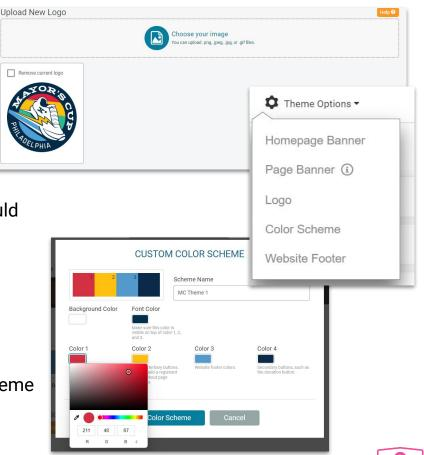
Update Your Theme Logo & Color Scheme

Theme Options->Logo

- Add/Update Logo
 - If you're using a previous race, your logo should have been copied over
- Add/Update Favicon
 - 40x40

Theme Options->Color Scheme

- Add/Update Color Scheme
 - If you're using a previous race, your color scheme should have been copied over
 - Use picker to grab color

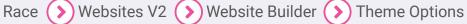














RunSianup

UNIVERSITY

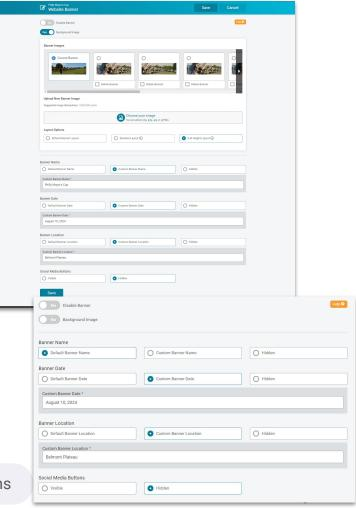
Update Your Theme Homepage Banner & Page Banner

Theme Options->Homepage Banner

- Option to disable
- Background image
 - Stacked for images with writing
 - Full height to extend to menu (will be shaded)
- Key text options

Theme Options->Page Banner

- Background Image Options (Default & Stacked Only)
- Key text options
- Option to disable



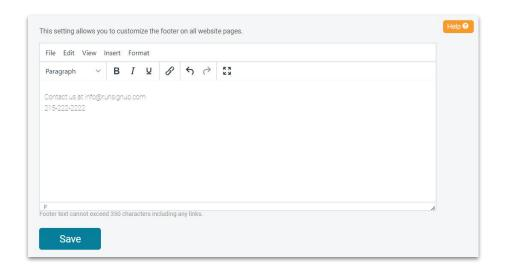




Update Your Theme Website Footer

Theme Options->Website Footer

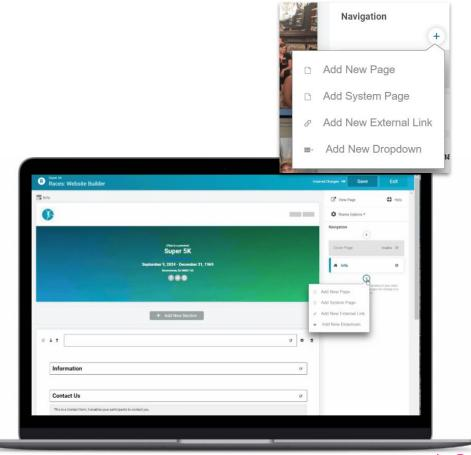
- Add custom text to your website footer
- Contact info, Tax ID, additional links, etc.





Setup **Your Menu**

- Add a New Dropdown
- Add a New External Link
- Add System Page
 - Results, photos, donate, sponsors, groups, volunteers, corporate teams, etc.
 - Options depend on race settings
- Add a New Page
- Easy to re-order













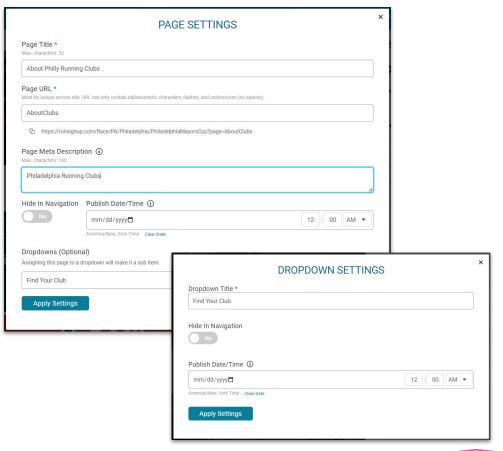




Setup

Page & Menu Settings

- **Titles**
- Page URL
- Meta Descriptions
- Hide in Navigation/Publish later
- Change dropdown



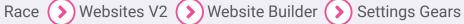








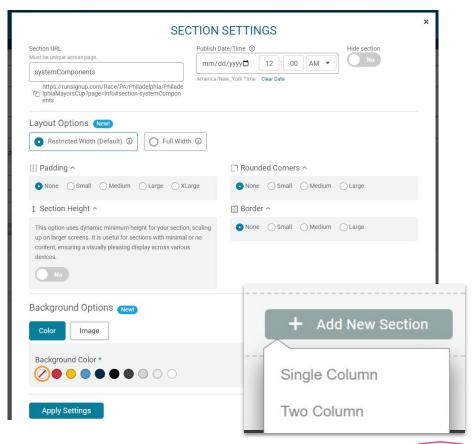






Create Content Sections & Section Settings

- Section URL
- Hide in Navigation/Publish later
- **Layout Options**
- **Padding**
- Section Height
 - Important if using background image
- **Rounded Corners**
- Borders
- **Background Options**













Race (>) Websites V2 (>) Website Builder (>) Add New Section



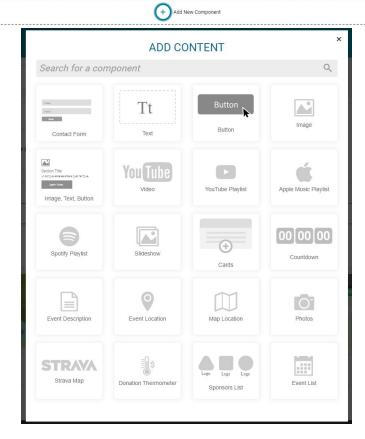
Create Content Components

Common components

- **Contact Form**
- Text
- **Buttons**
- **Images**
- Image, Text, Button

Pull from wizard information

- **Event Description**
- **Event Location**
- Map Location













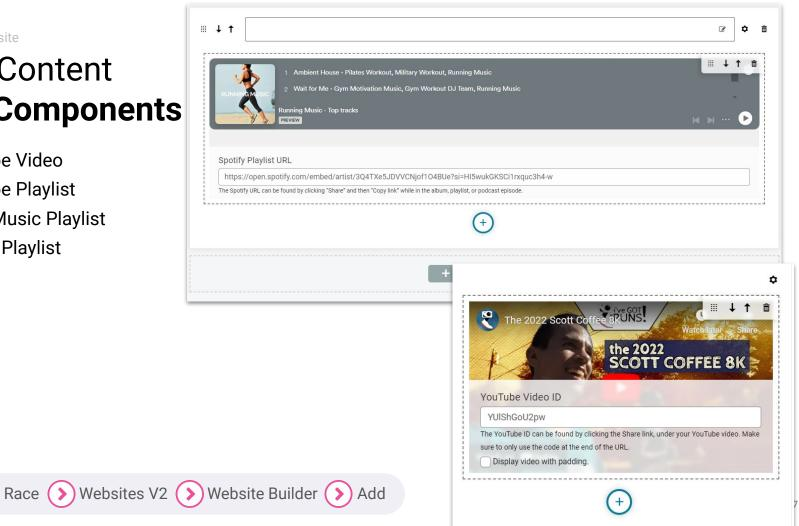




Create Content Media Components

- YouTube Video
- YouTube Playlist
- Apple Music Playlist
- **Spotify Playlist**

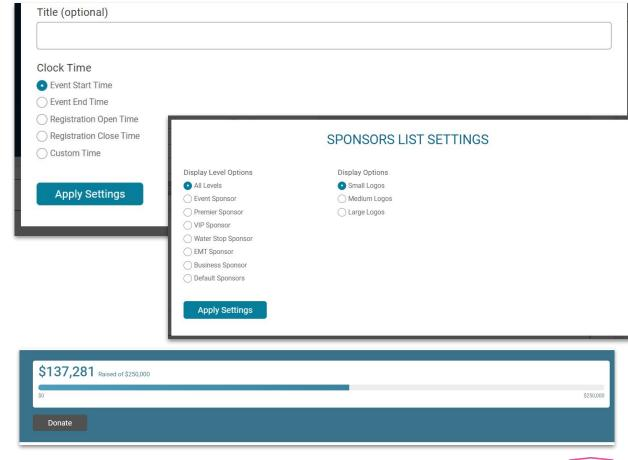
DASHBOARD LOCATION



• • • Build a Website

Create Content **Data Components**

- Countdown Clock
- Donation Thermometer
- Sponsors List







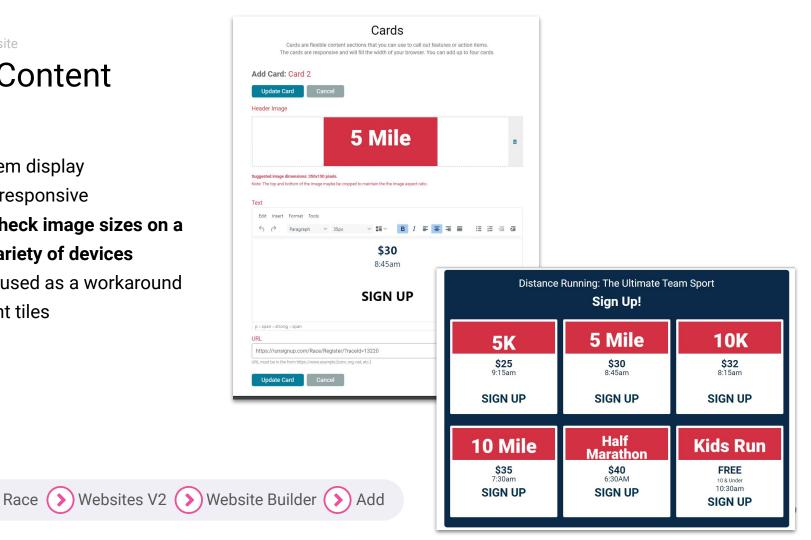


DASHBOARD

LOCATION

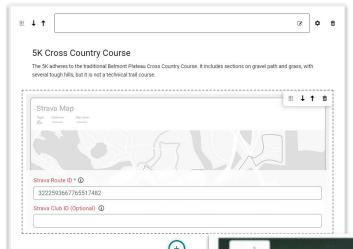
Create Content Cards

- Multi-item display
- Mobile responsive
 - Check image sizes on a variety of devices
- Can be used as a workaround for event tiles



Create Content Strava

- Displays an interactive Strava Route
- Can be linked to a Strava Club

















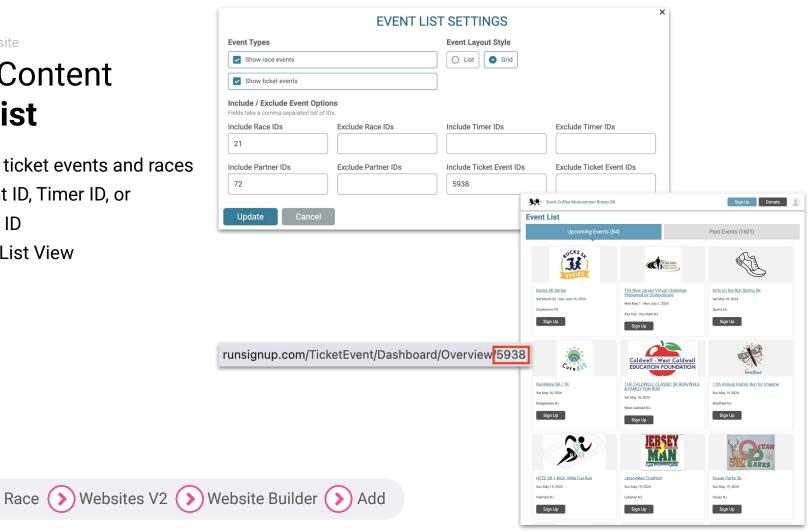
40th Anniunreand

Create Content Event List

- Display ticket events and races by event ID, Timer ID, or Partner ID
- Grid or List View

DASHBOARD

LOCATION



Questions?



